

Type **Project**

Catalog No.

Lamp/Wattage

NIO-4

4" Iolite Reflectors (New Construction and Remodel)

PRODUCT DESCRIPTION

4" lolite reflectors can be specified for use in new construction or remodel applications. The die-cast aluminum reflectors are available in square and round designs, with sharp and clean edges. Reflectors ship with a 60° optic installed, 25° and 38° optics are included and can be easily changed in the field. The reflectors produce 800 or 1000 lumen output at 90+ CRI, utilizing 14W.

FEATURES

- Cree[®] LED COB or Comfort Dim Technology
- Wide variety of reflectors and finishes
- 60° (Flood) optic installed, 38° (Narrow flood) and 25° (Spot) optics included
- 5-Year limited warranty

CONSTRUCTION

Reflectors are constructed of heat dissipating, die-cast aluminum. The aluminum die-cast LED heat sink is threaded to fit the trim and transfer heat.

Reflectors:

NIO-4RNDC / NIO-4SNDC / NIO-4SNDSQ: Deep regressed cone reflectors optimize visual cut-off. NIO-4RG / NIO-4SG: Adjustable surface gimbals adjusts up to 40° (Remodel) or 45° (New Construction). NIO-4SG adjust up to 35°.

NIO-4RC / NIO-4SC: Regressed cone reflectors optimize visual cut-off and adjust up to 40° (Remodel) or 45° (New Construction). NIO-4SC adjust up to 35°.

NIO-4RD / NIO-4SD: Adjustable deep regressed cone reflectors optimize visual cut-off and adjusts up to 40° (Remodel) or 45° (New Construction). NIO-4SD adjust up to 35°.

NIO-4RPH: Pinhole reflector focuses the beam spread through 2-1/4" opening.

NIO-4RSL: Adjustable slot aperture focus the beam spread through 2-1/4" x 2" opening and adjust up to 15° (Remodel) or 35° (New Construction).

Mounting: Reflector includes friction blades to mount securely to housing.

Field Changeable Optics: Each reflector comes with a 60° (installed), 38° and 25° optics (included). Premium TIR optics are also available in 15° or 25°, see page 2.

ELECTRICAL

Lumens / Wattage:

800lm / 14W (New Construction or Remodel Housing) 1000lm / 14W (New Construction Housing only)

Color Temperature:

2700K, 3000K, 3500K, 4000K, 5000K

CRI: 90+

Operating Temp.: 0°C to 40°C ambient temperature **Comfort Dim:** Comfort Dim color tunes the temperature from a bright 3100K, to a romantic and comfortable 2000K on a gradual, even curve. Available in 800lm only. **Dimming:** Specified by housing

COMPATIBLE HOUSINGS

Reflectors are compatible with respective lolite housings manufactured by Nora Lighting.

CATALOG NO. DESCRIPTION

4" IC Air-Tight New Construction NHIOICD-48 NHIOICDCP-48 4" Chicago Plenum New Construction NHRIOIC-48 4" IC Air-Tight Remodel

Accessories: Reflectors will accommodate (1) hex louver and (1) translucent deco collar or opaque snoot, no accessory holder is required, see page 2. Flush mount mud ring is available to give the appearance of a trimless reflector, compatible with new construction housing only.

LISTINGS AND WARRANTY

- · cULus Listed for Wet Location (NIO-4RD and NIO-4SD are rated for damp location)
- ENERGY STAR® certified
- 5 Year Limited Warranty
- **RoHS Compliant**
- Can be used to comply with 2016 Title 24 part 6 High Efficacy LED light source requirements

















PRODUCT IMAGES AND DIMENSIONS



NIO-4RG Round Surface 40° - 45° Adjustable BB, BZ, MPW, NN, WW



Source: 14W LED

800lm or 1000lm

NIO-4SG Square Surface 35° Adjustable BW, BZ, MPW, NN, WW



NIO-4RC Round 0.64" Reg. Cone 40° - 45° Adjustable BB, BW, BZ, HW, MPW, NN, WW



NIO-4SC Square 0.64" Reg. Cone 35° Adjustable BB, BW, BZ, HW, MPW, NN, WW



NIO-4RD Round Deep Cone (2" Regressed) 40° - 45° Adjustable

BB, BW, BZ, HW, MPW, NN, WW



NIO-4SD Square Deep Cone (2" Regressed) 35° Adjustable BB, BZ, MPW, NN, WW



NIO-4RNDC Round Deep Regressed Cone Non-Adjustable

BB, BW, BZ, HW, MPW, NN, WW



NIO-4SNDC Square Deep Regressed Cone Non-Adjustable

BB, BW, BZ, HW, MPW, NN, WW



NIO-4RPH Round Non-Adj. Pinhole

Non Adjustable BB, BMPW, HZMPW, MPWMPW



NIO-4SNDSQ Square Deep Cone, Square Regressed

Non Adjustable BB, BW, BZ, HN, HW, MPW, WW



NIO-4RSL Round Adj. Slot Aperture 15° - 35° Adjustable BB, BMPW, HZMPW, MPWMPW



NIO-4RNB Round Bullnose Non-Adjustable BB, BZ, MPW, NN, WW



NIO-4SNB Square Bullnose Non-Adjustable BZ, MPW, NN, WW

4" Iolite Reflectors - Dedicated Housing Required

Shape	Reflector Style	Color Temp.	Finish ¹	Lumens
NIO-4R = Round	C = Cone Regress	27X = 2700K	BB = Black / Black	(blank) = 800lm
NIO-4S = Square	D = Adj. Deep Cone Regress	30X = 3000K	BW = Black / White	/10 = 1000lm
	G = Adj. Surface Gimbal	35X = 3500K	BZ = Bronze / Bronze	
	NB = Non-Adj. Bullnose	40X = 4000K	HN = Haze / Natural Metal	
	NDC = Non-Adj. Deep	50X = 5000K	HW = Haze / White	
	Cone Regress	CDX = Comfort Dim [†]	HZMPW = Haze / Matte Powder White	
	NDSQ = Square Non-Adj. Deep		MPW = Matte Powder White	
	Cone Regress (square trim only)		NN= Natural Metal / Natural Metal	
	PH = Non-Adj. Pinhole (round only)		WW = White / White	
	$\mathbf{SL} = Slot \; Adjustable \; (round only)$			

[†] Comfort Dim technology available in 800lm & uses non-Cree COB modules. 1" & 2" lolite uses a different dimming curve than 4" Comfort Dim

Example: NIO-4RG27XWW = 4" lolite Round Adjustable Surface Gimbal, 2700K, White Finish, 800lm

¹ Not all finishes are available on all trims



Type

Project

Catalog No.

Lamp/Wattage

4" Iolite Accessories

lolite Accessories can be added at any point in the design process. Accessories easily install between module and die-cast reflector.



Frosted Filter-Optic

 NIO-REFL15FR
 15° Optic

 NIO-REFL25FR
 25° Optic

 NIO-REFL38FR
 38° Optic

 NIO-REFL60FR
 38° Optic



Translucent Deco Collar

NIO-AS14(color) 5/8" NIO-AS19(color) 3/4" NIO-AS24(color) 1"


Color: BLU Blue, AM Amber, FR Frost, R Red



Opaque Collar Snoot

NIO-AS14(color) 5/8" NIO-AS19(color) 3/4" NIO-AS24(color) 1"

Color: BLK Black, MPW Matte Powder White, WH White



Hex Cell Louver

NIO-HC

Hex cell louver subtly reduces aperture brightness by reducing light output by about 20%



Premium TIR Optics

NIO-REFLTIR15 15° Optic NIO-REFLTIR25 25° Optic

TIR optics are not compatible with Comfort Dim technology.



Flush Mount Mud Ring

NIO-FMMR-4R 4" Round NIO-FMMR-4S 4" Square

Mounts trim flush to ceiling with trim flange visible. Attaches to drywall. Requires professional drywall finishing. Requires and only for use with NHIOICD-48 or NHIOICDCP-48 new construction housings and NIO-4 reflectors.

7-7/8" Diameter 1/2" Thick



Trimless Mud Ring

NIO-TLMR-4R 4" Round 4" Square

Mounts Trimless trim with no exposed flange and no extension beyond ceiling plane. Attaches to drywall. Requires professional drywall finishing. Requires and only for use with NHIOICD-48 or NHIOICDCP-48 new construction housings and NIO-4RTL or NIO-4STL trimless reflectors. 7-7/8" Diameter 1/2" Thick



Ceiling Extension Collar NIO-4EXTC2

Allows new construction housing to install in ceiling thicknesses up to 2". Only for use with NHIOICD-48 or NHIOICDCP-48 new construction housings.





Туре		
Project		
Catalog No.		
Lamp/Mattago		

NHIOICD-48 / NHIOICDCP-48

4" Iolite IC Air-Tight New Construction Housing

PRODUCT DESCRIPTION

New construction housing for use in insulated ceilings can be in direct contact with insulation**. Air-tight construction provides energy savings by reducing the flow of air through the ceiling. Patented design allows for easy, tool-less removal of the driver.

FEATURES

- IC rated for direct contact with insulation**
- Quick connect provided for electrical connection to the LED reflector
- · ASTM E283 for Air-Tight
- · Dimming down to 5%
- · Patented driver assembly

SPECIFICATION

Housing: 0.040" Aluminum shallow housing with patented driver assembly, allows for driver to slide out without tools. Extension collar is available for ceiling thickness up to 2", must specify NIO-4EXTC2.

Air Flow Restriction: Meets requirements of Air Tight (AT) <2CFM (cubic feet per minute) in accordance with ASTM-283 Air-Tight requirements.

Clearance:** "IC" Insulated ceiling housings are direct contact rated. Not to be used in direct contact with spray foam insulation.

Bar Hangers: Two 13-3/4" to 24-1/2" adjustable bar hangers with captive nails are included on housing. Bar hangers are parallel to junction box, but can be repositioned 90° perpendicular to junction box if desired. "L"-shaped bar hanger foot to align to bottom of construction joist. A T-bar notch allows for easy installation in a suspended ceiling.

Junction Box: Pre-wired 25 cubic inch 0.064" thick galvanized steel, with seven 1/2" knockouts, four Romex® pryouts, and snap-on covers. All leads are #18AWG wire, the ground wire is connected to the bottom, and quick connectors are supplied on all leads. Through branch circuit wiring, (4-in, 4-out).

ELECTRICAL

Voltage: 120V or 120-277V (must specify)

Power Factor: >0.90

Operating Temp.: 104°F (40°C) max. ambient temp.

Wattage: 14W

Dimming: Triac / ELV or 0-10V Dimming (must specify)

<u>Click Here</u> or check complete dimmer list at

www.NoraLighting.com in the "Compatibility" page under

4" Round Cone Regress

"Resources" tab

NIO-4RC

COMPATIBLE TRIMS

CATALOG NO. DESCRIPTION

NIO-4SC	4"	Square Cone Regress
NIO-4RG	4"	Round Adj. Surface Gimbal
NIO-4SG	4"	Square Adj. Surface Gimbal
NIO-4RD	4"	Round Adj. Deep Regress
NIO-4SD	4"	Square Adj. Deep Regress
NIO-4RPH	4"	Round Pinhole
NIO-4RSL	4"	Round Slot Aperture
NIO-4RNB	4"	Round Bullnose
NIO-4SNB	4"	Square Bullnose
NIO-4RNDC	4"	Round Non-Adj. Deep Cone Regress
NIO-4SNDC	4"	Square Non-Adj. Deep Cone Regress
NIO-4SNDSQ	4"	Square Non-Adj. Deep, Square Regress
NIO-4RTLA	4"	Round Trimless Surface Adj.
NIO-4RTLNDC	4"	Round Trimless Deep Regress
NIO-4STLNDC	4"	Square Trimless Deep Regress

Emergency: Housing can be wired with connections for emergency battery installation. Requires top access. Specify NEPK-BSL17C-C2U for battery with remote test switch.

LISTINGS AND WARRANTY

- · cULus Listed for Damp Location
- cULus Listed for Wet Location (w/designated reflectors)
- · 5-Year Limited Warranty
- · RoHS compliant
- Patent #D824567S
- · Meets or exceeds ASTM-283 Air-Tight Requirements





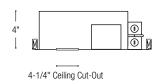


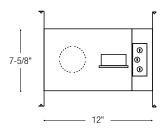
PRODUCT IMAGES AND DIMENSIONS



Source: 14W LED

800lm to 1000lm





4" Iolite IC Air-Tight New Construction Housing - Compatible with NIO-4 reflectors

 Housing Type
 Driver / Dimming
 Optional Emergency Wiring
 Description

 NHIOICD-48 = IC Air-Tight
 LE3 = 120V input; Triac / ELV dimming
 /4W = Remote Emergency for LE3
 NEPK-BSL17C-C2U = Remote Emergency for LE3

 NHIOICDCP-48 = Chicago Plenum
 LE4 = 120-277V input; Triac / ELV / 0-10V dimming
 /6W = Remote Emergency for LE4
 NIO-4EXTC2 = Ceiling Extended

Optional Accessories

NEPK-BSL17C-C2U = Remote Emergency Battery w/Test Switch NIO-4EXTC2 = Ceiling Extension Collar up to 2"

Example: NHIOICD-48LE3 = 4" lolite IC Air-Tight LED Dedicated New Construction Housing, 120V input; Triac / ELV dimming





Type Project

Catalog No.

Lamp/Wattage

NHRIOIC-48

4" Iolite IC Air-Tight Remodel Housing

Source: 14W LED

800lm

PRODUCT DESCRIPTION

Remodel housing for use in insulated ceilings; can be in direct contact with insulation**. Air-tight construction provides energy savings by reducing the flow of air through the ceiling.

FEATURES

- IC rated for direct contact with insulation**
- Quick connect provided for electrical connection to the LED reflector
- · ASTM E283 for Air-Tight
- · Dimming down to 5%

SPECIFICATION

Housing 0.030 steel can connects to integrated 0.040 steel structural arm with J-box and driver compartment. Integral spring brackets provided.

Air Flow Restriction Housing has factory installed gaskets to restrict airflow from room into ceiling plenum to <2CFM (cubic feet per minute) in accordance with ASTM-283 Air-Tight requirements.

Clearance:** "IC" Insulated ceiling housings are direct contact rated. Not to be used in direct contact with spray foam insulation.

Mounting Four high-tension tempered steel springs secure remodel housing from 1/4" (min) to 5/8" (max) thick ceiling. Hole cutout template provided for convenience.

Junction Box Pre-wired 25 cubic inch 0.064" thick galvanized steel, with five 1/2", two 3/4" knockouts, four Romex® pryouts, and snap-on covers. All leads are #18AWG wire, the ground wire is connected to the bottom, and quick connectors are supplied on all leads. Through branch circuit wiring, (4-in, 4-out).

ELECTRICAL

Voltage: 120V or 120-277V **Power Factor:** >0.90

Operating Temp.: 104°F (40°C) max. ambient temp.

Wattage: 14W

Dimming: Triac / ELV or 0-10V Dimming **Click Here** or check complete dimmer list at www.
NoraLighting.com in the "Compatibility" page under
"Resources" tab

COMPATIBLE TRIMS

CATALOG NO. DESCRIPTION

071171E0 a 1101	DECOMM TION
NIO-4RC	4" Round Cone Regress
NIO-4SC	4" Square Cone Regress
NIO-4RG	4" Round Adj. Surface Gimbal
NIO-4SG	4" Square Adj. Surface Gimbal
NIO-4RD	4" Round Adj. Deep Regress
NIO-4SD	4" Square Adj. Deep Regress
NIO-4RPH	4" Round Pinhole
NIO-4RSL	4" Round Slot Aperture
NIO-4RNB	4" Round Bullnose
NIO-4SNB	4" Square Bullnose
NIO-4RNDC	4" Round Non-Adj. Deep Cone Regress
NIO-4SNDC	4" Square Non-Adj. Deep Cone Regress
NIO-4SNDSQ	4" Square Non-Adj. Deep, Square Regress

LISTINGS AND WARRANTY

- · cULus Listed for Damp Location
- · cULus Listed for Wet Location (w/designated reflectors)
- · 5-Year Limited Warranty
- · RoHS compliant
- · Meets or exceeds ASTM-283 Air-Tight Requirements

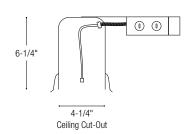


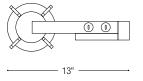




PRODUCT IMAGES AND DIMENSIONS







4" lolite IC Air-Tight Remodel Housing - Compatible with NIO-4 reflectors

Driver / Dimming

NHRIOIC-48LE3 = 120 V input; Triac / ELV dimming

NHRIOIC-48LE4 = 120-277V input; 120V Triac/ELV/0-10V or 277V 0-10V dimming

Example: NHRIOIC-48LE4 = 4" lolite IC Air-Tight Remodel Housing, 120-277V Input; 120V Triac/ELV/0-10V or 277V 0-10V dimming





Type

Project

Catalog No.

Lamp/Wattage

PHOTOMETRICS

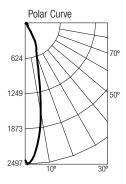
4" Iolite Series

Test Information

Test Number: NTR11248 Part Number: NIO-4RG3025WW Beam Spread: Spot Lumens: 939Im

Lumens: 939lm Wattage: 14.4W Efficacy: 65lpw

CCT / CRI: 3000K / 90 CRI Spacing Criteria (0°-180): 0.42 Spacing Criteria (90°-270): 0.42



Illuminance at a Distance

Distance from Luminaire	FC at Nadir	Beam Diameter	
4'	156fc	1'-10"	
6'	69.4fc	2'-7"	
8'	39fc	3'-6"	
10'	25fc	4'-5"	
12'	17.3fc	5'-4"	

Zonal Lumen Summary

Zone	Lumens	% Luminaire	
0-30	667	71	
0-40	761	81	
0-60	861	91.7	
0-90	936	99.7	
90-180	3	0.3	
0-180	939	100	

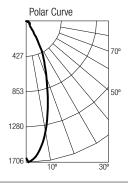
Candela Table

odridola rabio		
Vertical Angles	Candela	
0	2497	
5	2255	
15	905	
25	466	
35	129	
45	68	

Test Information

Test Number: NTR11249 Part Number: NIO-4RG3038WW Beam Spread: Narrow Flood Lumens: 929Im Wattage: 14.6W Efficacy: 64Ipw

CCT / CRI: 3000K / 90 CRI Spacing Criteria (0°-180): 0.58 Spacing Criteria (90°-270): 0.58



Illuminance at a Distance

Distance from Luminaire	FC at Nadir	Beam Diameter
4'	106fc	2'-6"
6'	47.1fc	3'-10"
8'	26.5fc	5'
10'	17fc	6'-4"
12'	11.8fc	7'-6"

Zonal Lumen Summary

Zone	Lumens	% Luminaire
0-30	652	70.2
0-40	747	80.4
0-60	848	91.3
0-90	926	99.7
90-180	3	0.3
0-180	929	100

Candela Table

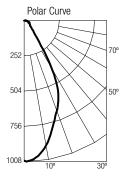
Vertical Angles	Candela
0	1697
5	1602
15	1013
25	495
35	126
45	68

Test Information

Test Number: NTR11250 Part Number: NIO-4RG3060WW Beam Spread: Flood

Lumens: 927lm Wattage: 14.5W Efficacy: 64lpw

CCT / CRI: 3000K / 90 CRI Spacing Criteria (0°-180): 0.86 Spacing Criteria (90°-270): 0.86



Illuminance at a Distance

Distance from Luminaire	FC at Nadir	Beam Diameter
4'	62.7fc	4'-2"
6'	27.9fc	6'-5"
8'	15.7fc	8'-6"
10'	10fc	10'-7"
12'	7fc	12'-8"

Zonal Lumen Summary

Zone	Lumens	% Luminaire
0-30	583	62.9
0-40	726	78.3
0-60	841	90.7
0-90	924	99.7
90-180	3	0.3
0-180	927	100

Candela Table

Vertical Angles	Candela	
0	1003	
5	979	
15	802	
25	594	
35	212	
45	80	



Type

Project

Catalog No.

Lamp/Wattage

PHOTOMETRICS

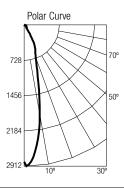
4" Iolite Series

Test Information

Test Number: NTR11236 Part Number: NIO-4RG3025WW/10

Beam Spread: Spot Lumens: 1111Im Wattage: 13W Efficacy: 85lpw

CCT / CRI: 3000K / 90 CRI Spacing Criteria (0°-180): 0.44 Spacing Criteria (90°-270): 0.46



Illuminance at a Distance

marmario at a Biotario		
Distance from Luminaire	FC at Nadir	Beam Diameter
4'	176fc	1'-10"
6'	78.4fc	2'-8"
8'	44.1fc	3'-7"
10'	28.2fc	4'-6"
12'	19.6fc	5'-5"

Zonal Lumen Summary

Zone	Lumens	% Luminaire
0-30	795	71.6
0-40	911	82
0-60	1022	92
0-90	1104	99.3
90-180	8	0.7
0-180	1111	100

Candela Table

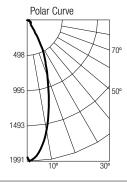
Odridela Table		
Vertical Angles	Candela	
0	2822	
5	2559	
15	1111	
25	550	
35	150	
45	76	

Test Information

Test Number: NTR11237 Part Number: NIO-4RG3038WW/10 Beam Spread: Narrow Flood

Lumens: 1098lm Wattage: 13W Efficacy: 84lpw

CCT / CRI: 3000K / 90 CRI Spacing Criteria (0°-180): 0.6 Spacing Criteria (90°-270): 0.62



Illuminance at a Distance

Distance from Luminaire	FC at Nadir	Beam Diameter
4'	120fc	2'-7"
6'	53.5fc	3'-11"
8'	30.1fc	5'-2"
10'	19.3fc	6'-6"
12'	13.4fc	7'-10"

Zonal Lumen Summary

Zone	Lumens	% Luminaire
0-30	766	69.7
0-40	890	81.1
0-60	1005	91.5
0-90	1090	99.3
90-180	8	0.7
0-180	1098	100

Candela Table

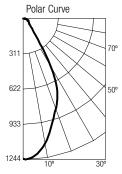
Vertical Angles	Candela
0	1928
5	1839
15	1187
25	578
35	163
45	76

Test Information

Test Number: NTR11238 Part Number: NIO-4RG3060WW/10

Beam Spread: Flood Lumens: 1084lm Wattage: 13W Efficacy: 83lpw

CCT / CRI: 3000K / 90 CRI Spacing Criteria (0°-180): 0.84 Spacing Criteria (90°-270): 0.84



Illuminance at a Distance

Distance from Luminaire	FC at Nadir	Beam Diameter
4'	77.3fc	4'-2"
6'	34.4fc	6'-2"
8'	19.3fc	8'-4"
10'	12.4fc	10'-5"
12'	8.6fc	12'-6"

Zonal Lumen Summary

Zone	Lumens	% Luminaire
0-30	701	64.7
0-40	859	79.2
0-60	987	91.1
0-90	1077	99.3
90-180	7	0.7
0-180	1084	100

Candela Table

Candela		
1237		
1212		
971		
713		
227		
89		