

Project name:

Fixture type:

Date:

# 2" Square LED High-Lumen Baffle Light Engine



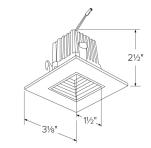
### Features

- Suitable for use in fixtures installed in insulated ceilings.
- Suitable for new construction and remodel housings.
- Suitable for installation into ELCO 2" recessed fixtures with 2-wire connector.
- Diecast construction provides lasting durability.
- Energy Star Certified.
- Title 24 JA8-2019 Compliant.

## Specifications

Wattage	11W
Lumens	800 lm - 1125 lm
Color Temp.	2700K - SunsetK
Lamp Type	LED
Beam Angle	36°
CRI	93+
Wet Location	Listed

### Dimensions



## **Technical Details**

Optics: PC Lens for even lumen distribution.

**Construction**: Diecast construction for lasting quality and greater heat dissipation. High quality powder coat finish preventing rust and paint cracking.

**Installation:** Must be installed in ELCO 2" Alder System housing; E2AJU12ICA, E2LCU86ICA, E2LCU86RICA, E2LC185ICA, E2LC185RICA.

### LED Technology:

- Extremely accurate color rendering with 93+ CRI.
- Efficacy of max. 102 lumens per watt.
- Lumen Maintenance of 50,000 hours L70 based on LM80 standardized test results.
- Superior Thermal Management by utilizing aluminum body as heat sink.

**Sunset:** Sunset color temperature is our dim-to-warm LED technology that allows the color temperature to become warmer as the product is dimmed. Our SUNSET items start at 3000K and go as low as 1800K when dimmed. For Sunset dim technology be sure to order an item with "Sunset" in the Color Temperature (CCT) attribute.


Listings: UL Listed for Wet Location. ENERGY STAR® Certified. Title 24 JA8-2019 Compliant.

Warranty: ELCO Products are built to last with a 5-year Limited warranty.

## **Product Numbers**

Item	Lamp type	Lumens	сст	Watts	Beam Angle	Finish
E215C1827W	LED	1000 lm	2700K	11W	36°	All White
E215C1830W	LED	1040 lm	3000K	11W	36°	All White
E215C1835W	LED	1100 lm	3500K	11W	36°	All White
E215C1840W	LED	1125 lm	4000K	11W	36°	All White
E215C18SDW	LED	800 lm	SunsetK	11W	36°	All White

# Product Number Builder Example: E215C1827W



<sup>1</sup> Sunset, Dim to Warm technology, automatically transitions from 3000K to 1800K when dimmed

# **Compatible** Products





# 2" Alder™IC Airtight High Tech LED Housings

HIGHTECH	HIGHTECH		HIGHTECH -		
2″ Double Wall IC Rated for max. R-60 spray foam insulation New Construction	-	2″ Single Wall IC Housing New Construction		2″ Single Wall IC Housing Remodel	
CAT NO. SPECIFICATIONS	CAT NO.	SPECIFICATIONS	CAT NO.	SPECIFICATIONS	
E2AJU12ICA 11W, 120/277V, Triac/ELV/0-10V	E2LCU86ICA E2LC185ICA	11W, 120/277V, Triac/ELV/0-10V 11W, 120V, Triac/ELV	E2LCU86RICA E2LC185RICA	11W, 120/277V, Triac/ELV/0-10V 11W, 120V, Triac/ELV	

# 2" Alder™ Accessories



**Emergency Battery Backup** 

			1
			1
	-	-	1
2		-	Ľ

(





**Fire Enclosure** 



Mica Fire Tape

CAT NO.	SPECIFICATIONS
KEM-LD3	8W, Up to 750 lm
KEM-LD4	12W, Up to 1100 lm

CAT NO.	SPECIFICATIONS
FIRECVR	9 ¾″ H × 17″ O.D.

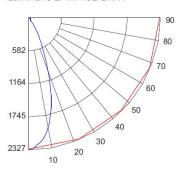
CAT NO.	SPECIFICATIONS
FIREENCL	20 ¾″ L x 14 ¾″ W
FIREENCL-S	Shallow, 16" L x 14 ¾" W

CAT NO.	SPECIFICATIONS
FIRETAPE	3⁄4″ W × 16′ L

\*Driver included for all housings

#### PHOTOMETRIC REPORT

Product #: E215C1830 Wattage/Lumens: 10.4W/ 1056 lm Luminaire LPW: 102 Lm/W



CANDLE POWER SUMMARY		
Degrees Vertical	0°	
0	2326	
5	2206	
15	1483	
25	490	
35	71	
45	37	
55	29	
65	20	
75	11	
85	2	
90	0	

### **ILLUMINANCE AT A DISTANCE**

Distance to Target Plane	Footcandles Beam Center Beam D	
4'	145	2.6'
6'	64.6	4.0'
8'	36.3	5.3'
10'	23.3	6.6'

### ZONAL LUMEN SUMMARY

Zone	Lumens	% Luminaire
0-30°	884.42	83.80
0-40°	964.93	91.40
0-60°	1020.57	96.60
0-90°	1054.75	99.90



# Dimmer Compatibility Chart for The Alder<sup>™</sup> System High Tech 0-10V/ TRIAC/ ELV

## For Reference Only

Testing conducted by ELCO Lighting is not a substitute for and does not imply certification by an independent laboratory or any other standards certification. Refer to manufacturer specifications for more detailed information on product certifications and standards. Consult the dimmer manufacturer prior to installation to ensure compatibility.

Manufacturer	Product	Part Number	Dimmed Light Output Range
Triac/ELV Typ		T art Number	Output Nange
	AL Series, Decorator Single-Pole/3-Way Preset Dimmer	DAL06P	10% - 100%
Eaton	DEVINE Decorator, Single Pole/3-Way Dimmer	DLC03P	10% - 100%
	SKYE Slide, Single-Pole/3-Way Preset Dimmer	SLC03P	10% - 100%
	Decora 4-Level Step Electro-Mechanical Incandescent Dimmer	6161-W	10% - 100%
	Decora Incandescent Dimmer, Single Pole Slide-to-Off with Optional Locator Light	6631-L	10% - 100%
	Decora Incandescent Dimmer, Single Pole/3-Way with Preset ON/OFF Switch	6633-PL	10% - 100%
Leviton	Trimatron Deluxe 3-Way Electro-Mechanical Incandescent Rotary Dimmer with Push ON/OFF	6683-IW	10% - 100%
	Decora Incandescent Dimmer with LED Locator	IPI06-1L	10% - 100%
	Decora Single-Pole/3-Way, IllumaTech Preset Electro-Mechanical Electronic Low-Voltage Slide Dimmer	IPE04-1L	10% - 100%
	Vizia+ Electronic Low Voltage Dimmer with LED Locator and Brightness Display: Neutral Required	VPE06-1L	10% - 100%
Lightolier	Sunrise Quiet Electronic Low Voltage Dimmer	ZP260QE	10% - 100%
	Skylark Contour® Single Pole/3-Way Incandescent/Halogen or Magnetic Low Voltage, Preset Dimmer	CT-103P	10% - 100%
	Diva® Series Single Pole Dimmer	DV-600P	10% - 100%
	Diva® Series 150W Single Pole/3-Way Dimmer	DVCL-153P	5% - 86%
	Diva® (gloss) 3-Way, Electronic Low Voltage Dimmer	DVELV-303P	10% - 100%
	Faedra® Single Pole, Electronic Low Voltage Dimmer	FAELV-500	10% - 100%
	Lumea® Gloss Single Pole, Incandescent/Halogen, Preset Dimmer	LG-600PH	10% - 100%
Lutron	Maestro® (Gloss) Single Pole/Multi-Location, Electronic Low Voltage Dimmer	MAELV-600	10% - 100%
	Skylark® Series 600W Single Pole	S-600P	10% - 100%
	Skylark® Single Pole/3-Way, Incandescent/Halogen, Preset, "Eco-Dim" Dimmer	S-603PG	5% - 85%
	Skylark® 300W, Single Pole, Electronic Low Voltage, Preset Dimmer	SELV-300P	10% - 100%
	Ariadni®/Toggler® Single Pole, Incandescent/Halogen Dimmer	TG-600P	10% - 100%
	Ariadni®/Toggler® Series 150W Single Pole/3-Way Dimmer	TGCL-153P	5% - 86%
0 – 10V Type			•
	Diva® (Gloss) Single Pole. Must be used with power pack model PP-DV (120-277V) or PP-347H (347V)	DVTV	10% - 100%
Lutron	Nova® Single Pole. Must be used with power pack model PP-DV (120- 277V), or PP-347H (347V)	NFTV	10% - 100%

\*NOTE: Refer to dimmer manufacturer's documentation for installation instructions and circuit details

Disclaimer: Minimum and maximum loads for LEDs and CFLs are given in number of lamps and may vary depending on the lamp being used. Testing conducted by ELCO Lighting is not a substitute for and does not imply certification by an independent laboratory or any other standards certification. Refer to manufacturer specifications for more detailed information on product certifications and standards. 2042 E. Vernon Ave. Vernon CA 90058 Tel 323.231.2600 Fax 323.231.3200 elcolighting.com