# ELCO Lighting

4" Line Voltage New Construction Housing for LED Inserts

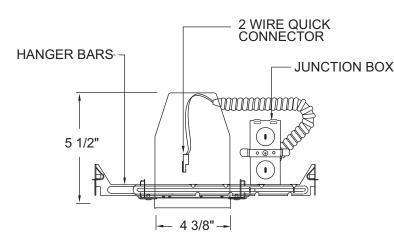
# PROJECT INFORMATION:


Fixture Type:

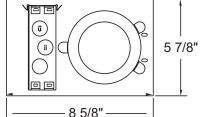
**Project Name:** 

Date:

### **DIMENSIONS**







## PRODUCT SPECIFICATIONS

- · Single wall IC construction, for use in insulated ceilings.
- 5-1/2" height allows for use in 2 x 6 construction.
- Adjustable housing accommodates up to 1-1/4" ceiling thickness.
- Housing meets restricted air flow requirement (per ASTM E-283.)

**Lamp: 14W Max 120V** 

Lamp Holder: 2-wire quick connect terminal connector.

Labels: U.L. listed for damp locations

U.L. listed for feed through

U.L. listed for direct contact with insulation

- CA Title 24 Compliant (as high efficacy luminaire)
- · Trims sold separately.

### **COMPATIBLE INSERT LIST**

- Insert specification sheets available on Elcolighting.com
- ELD4RT1227, ELD4RT1230, ELD4RT1240 (Trims for ELD4RT: EL4330, EL4331, EL4351)
- EL49730W, EL41030, EL41040, EL41230, EL41330, EL41430, EL41530, EL44030, EL44130
- EL44230, ELSF1030

### INSTALLATION

Junction Box: Pre-wired junction box provided with 1/2" and 3/4" knockouts. Maximum (8) No. 12 AWG branch circuit conductors (4 in, 4 out). Junction box provided with removable access plates.

Mounting: Captive bar hangers span 24" and can be repositioned 90°. Housing accommodates various ceiling thickness.

Mounting Frame: Stamped galvanized steel construction for corrosion resistance

### **CATALOG NUMBER**

Example: EL490ICA

See trims page for variety of trims avaliable

